Artemide

PRODUCT DATA SHEET

Mercury mini



Range extension of Mercury series, in smaller dimension. "A ceiling fixture that places a floating assembly of large pebbles below a simple modern disc. These in turn reflect each other bouncing light between their taught bio - morphic surfaces and reflecting the environment around them. During the day the piece acts as a sculptural object reflecting the dynamics of natural light and the movement of people around them." Materials: structure in brushed stainless steel and painted aluminum. Light fixtures in chromed aluminium. Hanging in chromed plastic.

Polished Chrome

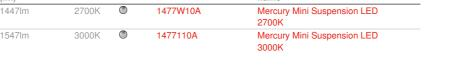
₹ (€ 🐒 🚇 IP20

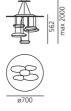


LED Suspension



| Watt | Luminous Flux (Im) | CCT | Color | Code | Product name |
|------|--------------------|-------|-------|----------|-----------------------------------|
| 29W | 1447lm | 2700K | 0 | 1477W10A | Mercury Mini Suspension LED 2700K |
| | 1547lm | 3000K | 0 | 1477110A | Mercury Mini Suspension LED 3000K |

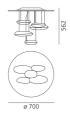








| Watt | Luminous Flux | CCT | Color | Code | Product |
|------|---------------|-------|-------|----------|-----------------------------------|
| | (Im) | | | | name |
| 29W | 1447lm | 2700K | 0 | 1476W10A | Mercury Mini Ceiling LED 2700K |
| | 1547lm | 3000K | 0 | 1476110A | Mercury Mini Ceiling LED 3000K |



Designers



) Ross Lovegrove